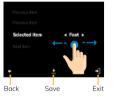
## **Screen Views**



#### Work Screen

Shows the most important settings, once the unit is configured. Displayed automatically after 45 sec of inactivity.



#### Sub-menu Screen

Select feature by scrolling.



Swipe left or right to change value between the arrows

## Screen Lock



To activate the touch screen lock, press the Menu button, select the Setting wheel and go to Touch and select on/off



A



## Connection



#### **USB-C Charaer**

Use only the original Elinchrom ONE/THREE USB Charger to recharge the built-in Li-Ion battery.

When the unit is OFF the side logo color shows the charge status: Red: recharging Orange: almost charged Green: the unit is charged

Recharging time: 100 min, to 100%

Elinchrom ONE:

Battery capacity min./max power: 9700/725 flashes per charged battery.

Elinchrom THREE:

Battery capacity min./max power: 11250/525 flashes per charged battery.

#### Reset To Default Settings

Switch the unit on, and release the ON button. When the EL Logo appears press immediately the "ON" and "Menu" button for 4 seconds until the display shows "Reload all default parameters".



### www.elinchrom.com









OSG ONE/THREE - 07.2023

Route de la Venoge 20, 1026 Echandens, Switzerland Tel.: + 41 21 637 26 77 E-mail: support@elinchrom.ch



# ONE **THREE**



# Setup Menu







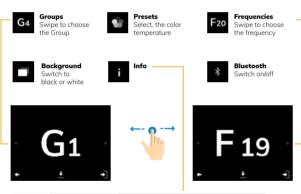
Settings	Flash before ready	Yes/No
	Flash scale	EL-Scale, 10 F-stop scale, Ws
	Modlamp VFC	Off/On
	Modlamp Timer	Off/15"/30"/60"
	Modlamp Scale	F-stop/Percent
	Favorite function	Modlamp/Flash mode/Audio/ Photocell/Recycling mode
	Auto stand-by	Off, 1 to 59 min. Auto-off and auto stand-by shall be set inde- pendently. Auto stand-by cannot disable auto off.
	Auto-off	Off, (Auto stand-by+1) to 60 min. It shall be longer than Auto stand-by. Minimum value = auto stand-by + 1min.
	EL logo mode	Low, High, Off, Low on ready, High on ready
	EL logo color	Group color, White
	Ready tone	1, 2, 3
	Ready volume	Off, Low, Medium, High
	Keyboard click	Off/On
	Skyport	Off/On
	Touch	Off/On
	Wireless undate	Setup wifi SSID and password





To access the menu short tap on screen

with 2 fingers



Info	Friendly name	Elinchrom ONE/THREE, can be changed with the computer or smartphone app.
	Firmware rev.	*****
	Skyport ID	*****
	Life time	In hours (hhhh:mm)
	Power-on count	How many times the units has been turned on
	Flash count	Total flash number

# **Control panel / Touch Screen**



## Display panel – Dashboard

The colour of the Group corresponds to the group number: blue for group 1, yellow for group 2, red for group 3 and green for group 4. The Elinchrom logo on the side of the unit illuminates with the color of the selected group.









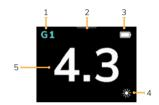








- Group 1-4 Modelling lamp menu
- Battery status
- Favorite Function: default setting is Mod. Lamp on/off
- Power value



# **Modelling lamp**

Swipe down to access the modelling lamp menu





to change values



